





secure outdoor storage











Trimetals has been established for over 50 years and is widely leading producer of quality metal storage products.


supply metal storage buildings featuring unique innovative designs and unsurpassed quality. All products in our extensive range are maintenance free, fire resistant and have been tested for optimal strength, durability and security.

The only metal sheds and storage endorsed by the RHS



products and long standing reputation have been


recognised by the Royal Horticultural Society; we are delighted to be the first and only company to have its metal sheds and storage endorsed by the RHS.

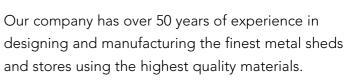




Trimetals sells its products worldwide, supplying Europe, Australia, Japan, South America and the USA. Our substantial export achievements have resulted INTERNATIONAL TRADE in us being presented with the 2016 most prestigious business honour

- The Queen's Awards For Enterprise: International Trade. We are continuing to significantly increase our exports as demand for our products grows internationally.






Do not confuse our products with cheap mass produced metal or plastic sheds which can be flimsy, easy to break into and will rust or become brittle over time.

If you require premium quality, security, years of trouble free use and peace of mind you will not be disappointed with any Trimetals product you select.









How people are using Trimetals

There's a whole a-z of uses for the super robust and secure Trimetals storage range and they are an essential part of life for all sorts of people and all sorts of places – from keen cyclists, gardeners and mobile home owners to international airports, major football clubs and thousands of schools.

Our products look and perform like no other. We have over 50 years of expertise to draw upon, allowing us to design and manufacture a premium quality range featuring modern, clever and unique patented designs.

All our storage buildings are produced in the UK from a PVC coated galvanised steel which offers

tough protection against both thieves and the weather; this special material is also maintenance free and fire resistant.


A huge range of styles and sizes is available, from compact patio stores to garden sheds large enough to store ride-on garden machinery; unique and specialised storage for bicycles and motorcycles is also offered, from basic models up to those featuring the preferred police specification.

Whatever your storage requirement we have the answer – so don't buy problems, buy Trimetals.


As supplied to:

- Gardeners
- Landscapers
- Airports
- Hospitals
- Premiership football clubs
- Mobile home sites
- Golf clubs
- Building companies
- Over 4,500 UK schools

We are also major exporters to Europe, the Far East and the USA.












Secure promotional storage



Bespoke sheds



Cycle store with ramp



Ride-on lawnmower storage



His and hers cycle stores



5 Animal feed and equipment



Patio Box

Schools, nurseries and education



Mobility scooter garage



Wildfowl & Wetlands Trust London - secure storage for school trips





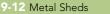
Contents


8 layers of

protection











17-22 Cycle Stores & Protect-a-cycle Stores



23-24 Cycle Store with Ramp



25-30 Motorbike Garages &



31-32 Patio Box



Protect-a-bike Garages



33-34 Gas Cylinder Storage Units



35-38 Guardian Shed Range





39-40 Sesame Units



41-44 Professional Range



45 More Bright Ideas



46 More Bright Ideas

Strong, secure and maintenance free

All Trimetals buildings and stores are precision manufactured from modern PVC coated galvanised steel, which is approximately 50% thicker with twice the paint thickness of most comparable products.

This material does not require any maintenance and it is also fire resistant, with a 25 year guarantee against corrosion; a high quality product giving many years of trouble-free service.

We have chosen either stainless steel or aluminium for all exterior fasteners to ensure our products look and perform at their very best.

Security, in addition to good looks and functionality, has also been carefully considered, with all products in the range featuring either secure padlock points or a handle operated bar locking system (or a combination of both). We also use special lock nuts on all accessible bolts, which stops any fasteners being removed from the outside.

Trimetals has been designing and manufacturing in the UK for over 50 years; we are approved to Lloyds Quality Assurance (ISO 9001) and have supplied many hundreds of thousands of storage buildings all over the globe.



Fire resistant

To conform to National Building Regulations and restrictions on mobile/holiday home parks, the panels used on all Trimetals buildings have been approved to the following standards:

Trimetals uses a special PVC coated galvanised steel for panels. This material is guaranteed

for 25 years and is both maintenance free

on all undamaged PVC coated panels.

and fire resistant. Trimetals buildings have a

replacement guarantee against rust perforation

Terms and conditions are available on request.

Class 0: Fire rating in accordance with tests carried out to BS476: Part 6 (Fire Propagation) Class 1: Rating Part 7 (Surface Spread of Flames)

A Certificate of Fire Conformity is available on request and supplied with each product.



The only metal sheds and storage endorsed by the RHS



Our range of Titan metal sheds is unique.
The design, strength and quality are
unmatched by any other manufacturer.
So whatever you need to store outside,
Trimetals has a secure metal shed that will
protect season after season.

Vent

Included to allow free flow of air

Quality Fixings

Exterior stainless steel fixings

Window

One acrylic window as standard (option of two windows or no windows)

Hinged doo

Stainless steel hinges (option of double doors)

Lock

Key operated that bolts to both top and base of door

Materia

PVC coated galvanised steel

Wooden Floo

Optional 18mm exterior grade floor

Ramp

Integral ramp to allow easy storage





An excellent range of both Apex and Pent Roof sheds, combining modern benefits but still keeping a traditional appearance.

All feature hinged doors, a key operated locking handle which secures a dual bolting mechanism and a exceptionally rigid and solid construction.

A wide selection of accessories is available including benching, shelving, wooden floors and different window configurations.

Simple assembly is achieved by utilising precision manufactured panels; our sheds are available in a selection of sizes to suit any garden.



We are so pleased and proud of our shed - already our neighbours are drifting in to have a look. A good slogan for Trimetals would be 'See the best – forget the rest'.

Mrs W – Dorset, UK



Included to allow free flow of air

Stainless steel hinges and exterior fixings

Wide double doors

Easy access

Key operated that bolts to both top and base of door

Integral ramp for easy access





Our largest shed, the Titan 108 is supplied in an attractive two tone green, it features double doors as standard and two windows. It is perfect for larger gardens and ideal for the storage of ride-on garden machinery.

Siting

There are various ways in which our buildings can be sited, concrete bases or paving slabs are both options but there are also other alternatives. To help decide which option is best for you please visit our website where we feature a number of illustrated suggestions.

Optional accessories

Windows

The Titan 108 is supplied with two windows as standard which are positioned next to the doors. As an option this shed can have an additional two windows fitted to the rear of the shed (giving a maximum of four windows) or, for security, no windows at all.

The Titan Pent roof models (940, 950, 960) have no windows. The Titan Apex sheds (630, 640, 660 and 680) come with one window as standard which can be fitted either side of the door. As an option these sheds can have an additional window (so there is a window each side of the door) or, for security, no windows at all. If you choose double doors as an option you cannot have any windows fitted.

Shelving & benching

Two-tier shelving and benching are available for all Titan models. The shelving is fixed to the shed frame and the benching is freestanding. Shelving dimensions (two-tier): 69" (1752mm) long x 8" (203mm) deep. Benching dimensions (two-tier): 33"

(838mm) high x 15.5" (394mm) deep with length depending on Titan model from: 43" (1092mm) to 86" (2184mm)

Wooden floor

High quality wooden floors are available for all models and are supplied with metal floor supports.

Hasp & padlock (Pent roof models only)

These quality hasps and padlocks are constructed from stainless steel and brass for long life, and can be incorporated onto all Pent roof buildings for even greater security. They secure both doors and are an

extra visible deterrent to thieves or vandals, especially if your building is used to store more expensive items, such as motorbikes or bicycles (see photograph). The hasp is used in addition to our normal keyed bolting mechanism, which is standard throughout the range.

Alarm

Key pad operated infra-red movement sensing alarm with loud (130db) siren comes complete with unique fixing bracket for easy installation. Note: Batteries not included.

Roof style

The 940, 950 and 960 are Pent roof style – all others are Apex.



Metal Sheds – Technical information


Titan size chart (metric)									
	Length	Width	Height to apex	Door width	Hard base area				
630 (approx 6'x3')	1014mm	1760mm	2085mm	*685mm	1400 x 2146mm				
640 (approx 6'x4')	1314mm	1760mm	2085mm	*685mm	1700 x 2146mm				
660 (approx 6'x6')	1757mm	1760mm	2085mm	*685mm	2146 x 2146mm				
680 (approx 6'x8')	2372mm	1760mm	2085mm	*685mm	2758 x 2146mm				
940 (approx 9'x4')	2625mm	1310mm	2100mm	1160mm	3075 x 1760mm				
950 (approx 9'x5')	2625mm	1540mm	2100mm	1395mm	3075 x 1990mm				
960 (approx 9'x6')	2625mm	1760mm	2100mm	1395mm	3075 x 2210mm				
108 (approx 10'x8')	2372mm	2980mm	2220mm	1395mm	2832 x 3430mm				

Titan siz	Titan size chart (imperial)										
	Length	Width	Height to apex	Door width	Hard base area						
630 (approx 6'x3')	3'4"	5′9″	6′10″	*2′3″	4′7″ x 7′						
640 (approx 6'x4')	4'4"	5′9″	6′10″	*2'3"	5′7″ x 7′						
660 (approx 6'x6')	5′9″	5′9″	6′10″	*2′3″	7' x 7'						
680 (approx 6'x8')	7′9″	5′9″	6′10″	*2′3″	9' x 7'						
940 (approx 9'x4')	8′7″	4'4"	6′11″	3′9″	10'1" × 5'9"						
950 (approx 9'x5')	8′7″	5′1″	6′11″	4′7″	10′1″ × 6′6″						
960 (approx 9'x6')	8′7″	5′9″	6′11″	4′7″	10′1″ x 7′3″						
108 (approx 10'x8')	7′9″	9'9"	7′3″	4′7″	9′3″ x 11′3″						

The door height on all models is 1740mm *With double door option width is 1395mm (4'7")

Note: The above sizes are internal – allow 150mm extra for external length and width measurements.

Colour options: Titan Sheds can be supplied in a choice of all Olive Green or two tone Olive / Moorland Green; however the Titan 108 is only available in the two tone option.







The only metal sheds and storage endorsed by the RHS



Sharing the best in Gardening

Our comprehensive range of storage units has proved immensely popular for both garden and general home use. They offer an excellent alternative or addition to a conventional shed, especially where space is limited and due to their low profile and attractive designs, can be sited almost anywhere.

All fixings are stainless steel

All aluminium hinges and rivets

Spring assisted opening action

Lockable

Lockable – to two padlock points

Choice of optional 12mm exterior grade wooden floor or galvanised steel metal floor





The No.1 and still the best - our uniquely designed garden stores have proved hugely successful, having sold many hundreds of thousands of units worldwide.

The ingenious patented opening mechanism is light and easy to use and allows complete access to stored items.


Maintenance free construction and superb quality ensures many years of

Securely lockable via two padlock points and available in a wide range of sizes.

I would give the product a 5 star rating. Original purchase made several decades ago and now followed by another two of the same.

Mr. T – Wales, UK









Optional accessories

1 Floor

All storage units can be supplied with a choice of ½" (12mm) exterior grade plywood floor (see picture 1) which raises the contents of the unit 3" (75mm) above ground level – the floor is simply placed on a base frame within the unit or alternatively a ground level metal (galvanised) floor (see page 20).

2 Hasp & padlock

For even greater security this high quality lock set also secures the unit's front door to the base. Both hasp and padlock feature a stainless steel and brass construction for long life. One or two sets can be fitted as required.

3 Padlocks

These top quality solid brass padlocks feature a hardened steel shackle and come complete with two keys and a five year guarantee. Two padlocks are recommended.

4 Shelving

Our adjustable staged shelving sets are ideal for organising small items, ensuring you get the maximum benefit from the storage space. The Storeguard can hold two shelving sets and the Stowaway one set. Shelving is not available for the Sentinel.

Information

Colours

All models are available with moorland green side panels and olive green roof/door. The Storeguard, Stowaway and Bicycle Store are also available in cream or anthracite.

Siting

There are various ways in which our buildings can be sited, concrete bases or paving slabs are both options but there are also other alternatives. To help decide which option is best for you please visit our website where we feature a number of illustrated suggestions.

- Unique design
- Easy operation
- Complete access
- Fire resistant
- Securely lockable
- Simple assembly
- Maintenance free

Storage Units – Technical information









Dimensions									
		External		Internal					
Model	Height	Width	Depth	Height to front	Height to back	Width	Depth	Weight	
Storeguard & Log Store	44.5" 1130mm	77" 1960mm	35" 890mm	35" 890mm	43" 1090mm	71" 1800mm	33" 840mm	52kg	
Stowaway	44.5" 1130mm	54" 1380mm	35" 890mm	35" 890mm	43" 1090mm	48" 1220mm	33" 840mm	38kg	
Sentinel	39.5" 1000mm	43" 1090mm	26" 660mm	28.5" 720mm	38" 970mm	37" 940mm	24" 620mm	29kg	
Bicycle Store	52.5" 1330mm	77" 1960mm	35" 890mm	43" 1090mm	51" 1290mm	71" 1800mm	33" 840mm	59kg	









For security all stores are designed to be bolted down onto a hard surface.



Trimetals offers a choice of products specifically designed for the safe, secure and convenient storage of bicycles. From standard models right up to "Official Police Approved" Protecta-cycle versions, we have the ideal solution to your bike storage problems.

Quality Fixings

All fixings are stainless steel

All aluminium hinges and rivets

Easy to us

Spring assisted opening action

Hasp

Stainless steel hasps and staples (optional on standard model)

Lockable

Lockable – to two padlock points

Storad

Stores up to three adult bikes



A selection of three models is available. All store up to three adult bikes but feature increasing levels of security; you can choose which is suitable depending on your location and value of bicycles stored.

Page 19-20

Standard Cycle Store

Page 21-22

Cico Protect∙a·cycle

Page 43-44



Standard Cycle Store

Now available with a hinged front ramp. See pages 23-24

A clever patented spring-assisted opening action allows complete and easy access to your cycles and, when closed, the unit benefits from two padlock positions as standard, or up to four locking points with the use of our optional hasp and padlock sets. For increased security, this unit is also designed to be bolted down (from the inside) onto a hard base, which prevents the store from being lifted.

The Bicycle Store is produced from a special PVC-coated galvanised steel, which is totally maintenance free and fire resistant. It is also guaranteed against corrosion for 25 years.

Tested and recommended and width to accommodate



This is what we have been waiting for – clever design and easy to use.

Mr O – Tokyo, Japan



Easy to use

- PVC coated galvanised panels
- Protects in all weathers
- 25 year panel guarantee
- Stores up to three adult bikes
- Quality build
- Easy assembly
- Simple instructions
- Maintenance free
- Fire resistant
- Choice of colours

Magazine tests

"Top marks for design and ease of use and we recommend readers put one on top of their wish list."



"The Bicycle Store is a great idea – the unit looks clean and tidy and it locks securely to give you peace of mind when you own expensive machines; a superb product and best available for the money."



There are various ways in which our buildings can be sited, concrete bases or paving slabs are both options but there are also other alternatives. To help decide which option is best for you please visit our website where we feature a number of illustrated suggestions.

Cycle Stores – Technical information

Dimensions										
External Internal										
Height	Width	Depth	Height to front	Height to back	Width	Depth				
52.5" 1330mm	77" 1960mm	35" 890mm	43" 1090mm	51" 1290mm	71" 1800mm	33" 840mm				

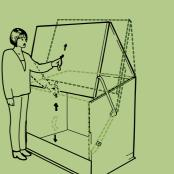




Optional metal floor - wooden floor also available see page 16.



A choice of attractive colour schemes is available to suit your location.





Secure Cycle Store





Approved to LPS1175:

Issue 8 Security Rating A1



First and only bicycle store to achieve the police SBD mark

bikers specifically in mind, the Trimetals Protect-a-cycle store boasts all the excellent benefits of our standard Bicycle Store but has many extra features to make it ultra secure.

Designed with all serious cyclists and mountain

The Protect-a-cycle is the only bicycle store in the UK to be awarded the coveted Loss Prevention Certification Board and Police Preferred Specification stamps of approval.

To achieve these awards, the Protect-a-cycle was put through a series of rigorous tests to confirm its amazingly tough resistance to vandalism and theft.

This impressive cycle store comes as a package with an integral metal floor and ground anchor, exceptionally strong metal hasps and padlocks, and a heavy-duty security cable for attaching bikes to the store internally.

> Now available with a hinged front ramp. See pages 23-24



Thanks very much for my new Protect-a-cycle – I love it and wish I had it years ago. I'm going to go out and buy a new bike to celebrate it!

Mrs M – Sydney, Australia



SBD Approved - this product Secured by Design detailed in the current Secured by Design Homes Guide and

therefore allows planning authorities and developers of new builds and refurbishment schemes to achieve full Gold or Silver security awards for their projects.

meets all the requirements

- Easy to use
- Integral metal floor
- Ground anchor
- Three heavy duty padlocks and hasps
- Internal security cable
- PVC coated galvanised panels
- Protects in all weathers
- 25 year panel guarantee
- Stores up to three adult bikes
- Quality build
- Easy assembly
- Simple instructions
- Maintenance free
- Fire resistant
- Choice of colours

Magazine tests



"Robust enough to deter anyone breaking in and is a sound investment. It is easy to assemble, unobtrusive and can store bikes and kit with room to spare; this product is Highly Recommended.'

"The best reflection of a cyclist's opinion about any product isn't what they say about it or whether they'd happily use it, it's whether or not they'd buy it with their own money. I purchased three Protect-a-cycle bike stores for my own bikes. They're sturdy, weatherproof, secure, and take up little space." - Dan Joyce, Editor.




Best available for the money - SUPERB PRODUCT.

Cycle Stores – Technical information

Dimensions										
External Internal										
Height	Width	Depth	Height to front	Height to back	Width	Depth				
52.5" 1330mm	77" 1960mm	35" 890mm	43" 1090mm	51" 1290mm	71" 1800mm	33" 840mm				







A choice of attractive colour schemes is available to suit your location.







Protect-a-cycle products must be bolted down onto a concrete base, they are shown on paying slabs for the purpose of photography only.


Secure Cycle Store with Ramp

We now offer both our Bicycle Store and Protecta-cycle with the option of a hinged front ramp. This allows easier access to cycles and is especially useful when storing electric bikes which are considerably heavier than standard versions.

With the increasing popularity of electric bicycles, which can be heavy to store, we offer the option of a convenient hinged front ramp. This clever patented design simply drops down wher access to cycles is needed and then folds back into position to form the lower base.

A high quality one piece aluminium plate is used for the ramp which ensures both high strength and easy operation.

Reinforced metal hinges are incorporated along the length of the ramp which is designed to support the weight of a cyclist and their cycle. The ramp does not reduce the interior space of the product and depending on cycle design can still store up to three adult bikes.



All installed, very clear instructions and easy to assemble.

Mr C – Dublin, Ireland

For additional security, when the ramp is in its upright position it locates behind the front door so cannot be accessed without opening the unit first. In addition, the ramp can be padlocked to the door through the integrated stainless steel hasps. The ramp option can be used with any colour of bicycle store or the high security Protect-acycle version.

Cycle Stores – Technical information

1800mm








See page 22 for colour choices.



Protect-a-cycle products must be bolted down onto a concrete base, they are shown on paving slabs for the purpose of photography only.



Protect your valuable motorbike from theft, vandalism and the weather with our range of motorbike garages.

We offer both standard and "Official Police Approved" Protect-a-bike versions.

/ents

Included to allow free flow of air

Quality Fixings

Exterior fixings are stainless steel

Hinged wide double doors

Stainless steel hinges

Lock

Key operated that bolts to both top and base of door

Materia

PVC coated galvanised steel

Shelving and benching

Available as optional extras

Wooden Floor

Optional 18mm exterior grade floor

Rami

Integral ramp to allow easy access





A unique range of motorcycle storage solutions with a selection of three sizes and a choice of two levels of security.

Page 27-28

Page 29-30

Standard Motorbike Garage



Standard Motorbike Garage

Keep your motorcycle out of sight and protected from vandals, thieves and the weather with our convenient and secure garages.

These garages feature a maintenance free construction and are available in a choice of three sizes with the largest (MCG 960) being able to store two machines side-by-side.

All garages use wide double doors to ensure easy access, for additional security we offer the option of a secondary hasp with padlock and an alarm (see facing page for details).

We believe our garages offer the complete answer to your motorbike protection at an affordable price.

Superior quality for optimal strength, security and service life

Storage made easy, also many insurance companies offer discounts if motorcycles are stored in our unique metal garages.



Titan MCG 940



Great design and high quality, easy to assemble too.

Mr K – Frankfurt, Germany





Olive/Moorland

Our motorcycle garages can be supplied in a choice of all Olive Green or Two tone Olive / Moorland Green.

Features

- PVC coated galvanised steel panels
- Stainless steel exterior panel fixings
- Keyed with locking bars locating to top and base of door
- Double door access

Optional accessories

Hasp & Padlock (Pic 1)

This quality stainless steel hasp and brass padlock (with hardened steel shackle) secures both doors and is an extra visible deterrent to thieves.

Alarm (Pic 2)

Key pad operated infra-red movement sensing alarm with loud (130db) siren. Comes complete with unique fixing bracket for easy installation. **Note:** Batteries not included.

Shelf

Two-tier shelf (please refer to page 12)

Work bench (please refer to page 12)

Floor

18mm exterior grade wooden floor with metal supports.

Siting

There are various ways in which our buildings can be sited, concrete bases or paving slabs are both options but there are also other alternatives. To help decide which option is best for you please visit our website where we feature a number of illustrated suggestions.

Don't just take our word for it...

RIDE

"Waterproof, convenient, big enough for a Harley." RIDE MAGAZINE



"The Trimetals motorcycle garage offers something that is sturdy, well built and any outsider is completely unaware

as to what's inside. The perfect little home for your two wheeled loved one."

PERFORMANCE BIKES MAGAZINE

Motorbike garages – Technical information

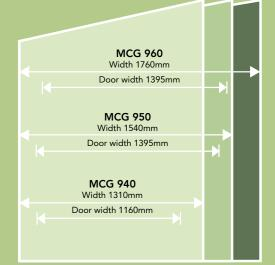
Dimensions - Internal Model Length Width Height high side Door width Door height Hard base area MCG 940 2625mm 1310mm 2100mm 1160mm 1740mm 3075 x 1760mm MCG 950 2625mm 1540mm 2100mm 1395mm 1740mm 3075 x 1990mm MCG 960 2625mm 1760mm 2100mm 1395mm 1740mm 3075 x 2210mm

Note: The above sizes are internal – allow 150mm extra for **external** length and width measurements









Secure Motorbike Garage



Certificate No. 899d Approved to LPS1175: Issue 8 Security Rating B3



First and only motorbike garage to achieve the police SBD mark

The Protect-a-bike is the only motorbike garage in the UK to be awarded the coveted Loss Prevention Certification Board and Police Preferred Specification stamps of approval.

To achieve these awards, the Protect-a-bike was put through a series of rigorous tests to confirm its amazingly tough resistance to vandalism and theft.



Protect · a · bike®

When you're serious about extra

protection for your motorcycles

Protect-a-bike has all the benefits

of our motorcycle garages but has

extra features for superior security.

See page 27 for colour choices





Features

- Ground anchor, security chain with padlock, secondary front door lock and PIR alarm are included
- Strong, rigid construction
- Maintenance free
- PVC coated galvanised steel panels -25 year guarantee
- Secure mounting bolts down onto a hard surface from the inside
- Stainless steel exterior panel fixings
- Wide double door access
- Doors can be placed either end of garage
- Keyed lock with locking bar locating to both top and base of door
- Simple assembly step by step illustrated instructions
- Stores up to two motorbikes (largest model)
- Insurance discounts usually available
- Motorcycle is out of sight
- Recommended by UK's leading magazines
- Wide range of optional extras
- Maintenance free lasting good looks (no painting)
- Fire resistant complies with national building regulations
- Complete motorcycle protection at an affordable price

Don't just take our word for it...



"Easy to assemble, secure and maintenance free – recommended." BIKE MAGAZINE

MOTORCYCLE SPORT & TEISURE

"Sturdy, big enough for touring bikes, looks easy to erect and is excellent value for money." MOTORCYCLE SPORT & LEISURE



Motorbike garages – Technical information

Dimensions - Internal Model Length Width Height high side Door width Door height Hard base area MCG 940 2625mm 1310mm 2100mm 1160mm 1740mm 3075 x 1760mm MCG 950 2625mm 1540mm 2100mm 1395mm 1740mm 3075 x 1990mm MCG 960 2625mm 1760mm 2100mm 1395mm 1740mm 3075 x 2210mm

Note: The above sizes are internal – allow 150mm extra for external length and width measurements.

Siting There are various ways that our garages can be sited, concrete bases or paving slabs are both options. For more alternatives and illustrations please see our website.



Included accessories











The only metal sheds and storage endorsed by the RHS



A range of superior quality patio boxes featuring an attractive modern design and available in a wide range of vibrant colours. A compact and functional storage solution which can be used on decking or patios.

Quality fixings

All fixings are stainless steel

Hinged lid

Easy gas strut assisted operation

Handle operated keyed lock

Bolting to two location points for security

Quality materials

PVC coated galvanised steel

Integral metal floor





Anthracite with grey corners







They are perfect for general garden use and ideal for storing swimming pool equipment.

Dimensions										
		External			Internal					
Model	Height	Width	Length	Height	Width	Length				
B48	725mm	785mm	1350mm	690mm	675mm	1240mm				
B74	725mm	785mm	1875mm	690mm	675mm	1765mm				

Can be supplied in many other colour combinations subject to minimum order quantities.

19kg Sentinel (LPG)

The Sentinel LPG features a front door panel which extends to the base

Trimetals Gas Cylinder Storage

The Trimetals Senturion range of LPG cylinder stores has been designed and manufactured in the UK to meet the current Codes of Practice as specified by the LP Gas Association (which adopts the recommendations of BSI, CEN and ISO) and conform to the British Standards associated with these Codes of Practice.

We supply five models within our Gas Cylinder storage range. The Senturion 247, 447 and 151319 have an integral metal base and a removable lower front panel (see illustration) which allows for the easy changeover of cylinders. All products are lockable via padlock points and have different methods of operation depending on model.

Compliance information

- 1 BS5482: Part 1 2005 (Code of Practice for Domestic Butane and Propane gas burning installations).
- 2 BS476-22: 1987 (Fire Resistance of materials used in product construction).
- 3 LP Gas Association Code of Practice 24: Part 1 Use of LPG Cylinders: Use of LPG Cylinders at Residential and Similar Premises (July 2006).
- 4 LP Gas Association Code of Practice 7 Storage of Full and Empty LPG Cylinders and Cartridges (March 2004).
- 5 Class 0 and Class 1(Fire Rating materials used in product construction).



Fire resistant

All models are produced from a fire resistant PVC coated galvanised steel, which conforms to both Class 0 (in accordance with BS476: Part 6 and 7) and Class 1 fire ratings. This material is also maintenance free and guaranteed against corrosion for 25 years.

Ventilation

Our gas cylinder stores have been specifically designed to provide the correct level of ventilation. Our products feature vents at both high and low levels which is critical when storing LPG cylinders.

Safety labels


Approved safety labels are supplied with each product.

Location information & conformity declaration

All products are supplied with detailed technical information such as location advice and a written declaration that they conform to all current British Standards/Codes of Practice. This can be shown to Fire Officers or Gas Appliance installers, to confirm the products are suitable for use.

Main features

- Safety label (supplied
- High level ventilation
- Fixing holes for regulator/ changeover valve
- Easy opening action
- Protected pipe exit hole to prevent chafing
- Secure padlock points
- Removable lower front pane
- Fire resistant PVC coated galvanised steel panels
- Low-level ventilation



Official supplier to:

if required

which can be padlocked shut













Width Depth Weight Cylinder storage capacity Height Model 44" 27" 2 x 47kg cylinders 247 1570mm 1120mm 690mm 49kg 27" 4 x 47kg cylinders 447 1570mm 1960mm 690mm 75kg Sentinel LPG 39.5" 26" 2 cylinders up to 19kg each 1090mm 660mm 29kg 1000mm 2 cylinders up to 19kg each 19" 151319 23kg 980mm 760mm 480mm 28" 720mm 27" 695mm 2 cylinders up to 13kg each 071513 430mm

Integral metal ba

The 247, 447 and 151319 models feature an integral metal base, which is designed to be bolted down onto a hard surface Cylinders within the Sentinel unit rest directly onto the ground

IMPORTANT: Our gas cylinder stores are not to be used within a building – they are intended for exterior use only.



A new and exclusive range of superior quality, modern style, metal storage buildings from Japan. Precision engineered from modern Galvalume (aluminium zinc protective coating) steel. A compact and functional storage solution. Ideal for general garden use, tools and ladders, sports, fishing and golf equipment and cycles.

Materia

Modern Galvalume Steel (aluminium zinc protective coating)

Lock

Key lock – supplied with two keys

Shelvino

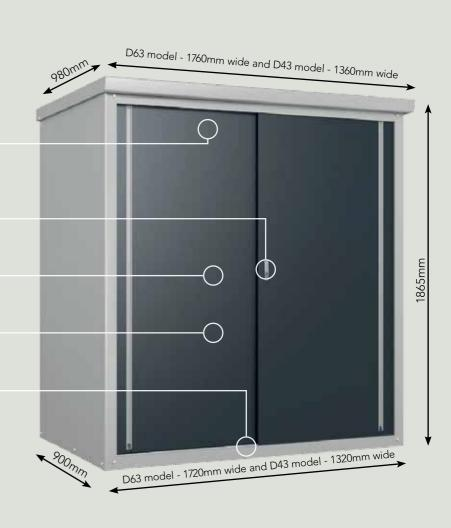
Customisable shelving configurations

Sliding Doors

Smooth sliding door

Integral Metal Floo

Items are stored above ground level







Guardian D63 and D43

Very good, sturdy and secure storage for my gardening tools.
Mr. B - Lucerne, Switzerland



* Additional shelving sets (two shelves per set) can be purchased allowing a maximum of six shelves per shed.

The D63 and D43 feature two lockable sliding doors and come complete with a heavy duty metal floor.

Two shelves are supplied as standard and an additional four shelves can be added as optional extras if required.



DimensionsModelHeightWidthTop DepthBottom DepthGuardian D631865mm1760mm980mm900mmGuardian D431865mm1360mm980mm900mm





Guardian D33





- Japanese design, quality and engineering
- Two shelves supplied as standard
- Compact and modern design

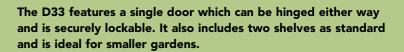
Light grey/

Anthracite grey

- Simple, clear assembly instructions
- No maintenance required and fire resistant
- 2 year guarantee on all parts
- 10 year panel guarantee against rust perforation
- Rapid assembly (under one hour)







Dimens	ions			
Model	Height	Width	Top Depth	Bottom Depth
Guardian D33	1865mm	940mm	980mm	900mm



The new Sesame storage unit is the latest addition to our garden storage range. This model has virtually no lip or ramp at the front for simple storage of heavy or bulky items such as lawnmowers or barbecues – it is also ideal for use as a bicycle store.

All fixings are stainless steel

All aluminium hinges and rivets

Gas strut assisted opening action

Lockable – to four padlock points

Ribbed for extra strength

Low profile front lip for easy access











Dime	nsions	5				
External Internal						
Height	Width	Depth	Height to front	Height to back	Width	Depth
54.5" 1390mm	77" 1960mm	31" 790mm	40.5" 1025mm	52" 1320mm	71" 1800mm	27.5" 700mm

Trimetals Professional Metal Sheds




Although the Trimetals standard range of Titan sheds is generally regarded as the highest quality and most secure metal sheds available, there can be applications where an even higher specification is required, especially for professional or heavy duty applications.

With this in mind, we have designed this superb new selection, which are the strongest, most secure buildings we have ever produced.

They feature a number of enhanced security features and are manufactured from panels which are approximately 40% thicker compared with our standard range.

A combination of over 50 years' experience, superior materials and modern manufacturing methods have resulted in this new range of Professional sheds which is truly unmatched.





Due to their vastly increased strength and rigidity they are suitable for the harshest environments and offer unrivalled security, making them suitable for the professional gardener or landscaper. They are also ideal for schools, sports clubs, guest houses, pubs or commercial use.

In addition they offer the ultimate in garden security and are highly recommended in exposed areas or where expensive machinery is stored.

The attractive profiled shed panels are made from a special PVC coated galvanised steel which is maintenance free, fire resistant and guaranteed for 25 years against corrosion.

For optimal security a key operated locking mechanism bolts both top and base of the door. This is complemented by a secondary stainless steel hasp and staple which also serves as an excellent visible deterrent.

The new Professional range offers the ultimate in all-round strength and protection, an excellent package at an affordable price.

Optional accessories

Work bench -

Two tier galvanised steel work bench (freestanding) – 1638mm long x 838mm high x 394mm deep.



Shelf – Two tier galvanised steel shelf (attaches to side panel of shed) – 1752mm long x 203mm deep.

Wooden floors -

High quality exterior grade wooden floors are available for all models, they are supplied with metal floor supports.

Stainless Steel Hasp and staple supplied as standard.



Door location: in 6' side for all Apex models and in short side in all Pent models.

Siting

There are various ways that our sheds can be sited, concrete bases or paving slabs are both options. For more alternatives and illustrations please see our website.

Roof style

All sheds prefixed "AP" are Apex roof style and those prefixed "PP" are Pent roof style.



Metal Sheds – Technical information

Premium Range size chart (metric)										
	Length	Width	Height to apex	Door width	Hard base area					
AP640 (approx 6'x4')	1314mm	1760mm	2085mm	*685mm	1700 x 2146mm					
AP660 (approx 6'x6')	1757mm	1760mm	2085mm	*685mm	2143 x 2146mm					
AP680 (approx 6'x8')	2372mm	1760mm	2085mm	*685mm	2758 x 2146mm					
PP640 (approx 6'x4')	1760mm	1310mm	2100mm	1160mm	2146 x 1696mm					
PP650 (approx 6'x5')	1760mm	1540mm	2100mm	1395mm	2146 x 1926mm					
PP660 (approx 6'x6')	1760mm	1760mm	2100mm	1395mm	2146 x 2146mm					

Premium	Rang	je size	e chart	(impe	erial)
	Length	Width	Height to apex	Door width	Hard base area
AP640 (approx 6'x4')	52"	69"	82"	27"	5′7″ × 7′
AP660 (approx 6'x6')	70"	69"	82"	27"	7' × 7'
AP680 (approx 6'x8')	93"	69"	82"	27"	9′ x 7′
PP640 (approx 6'x4')	69"	52"	83"	46"	7′ x 5′6″
PP650 (approx 6'x5')	69"	61"	83"	55"	7′ × 6′4″
PP660 (approx 6'x6')	69"	69"	83"	55"	7' × 7'

The door height on all models is 1740mm
*With double door option width is 1395mm

Note: The above sizes are internal – allow 150mm extra for ${\bf external}$ length and width measurements.

Important: All Pent roof sheds (PP) feature double doors; the Apex sheds (AP) are supplied with a single door and no windows as standard, however they may also be supplied with either one or two windows or double doors if required.

Colour: Supplied in Olive green only.



Ultra Secure Cycle Store



Certificate No. 899e Approved to LPS1175: Issue 8 Security Rating B3



First and only bicycle store to achieve the police SBD mark

The Protect-a-cycle Pro storage system has been designed to offer outstanding security when the ultimate in cycle protection is required. And it's the only high performance cycle store to have the unique distinction of Secured by Design and Level 2 certification from the Loss Prevention Certification Board which is the independent testing and product evaluation authority.



With the highest product specification on the market, Protect-a-cycle Pro is the strongest, most secure cycle storage we have ever produced. It is supplied complete with two stainless steel hasps with two high security padlocks and a heavy duty ground anchor (all Sold Secure Silver Approved) with high security chain (Loss Prevention Board tested) to prevent the contents being removed.

Protect-a-cycle Pro's superlative strength and rigidity comes from its extremely robust construction. It incorporates panels that are 40% thicker compared to our standard cycle store and its wider design allows for easy storage of most modern hybrids.



- Easy to use
- Integral metal floor
- Ground anchor
- Three heavy duty padlocks and hasps
- Internal security chain
- PVC coated galvanised panels
- Protects in all weathers
- Stores up to three adult bikes
- Quality build
- Easy assembly
- Simple instructions
- Maintenance free
- Fire resistant
- Choice of colours

Magazine tests



"Trimetals has a reputation for high quality secure cycle storage. The "pro" version has a particularly hi-quality spec, it is not easy to see how you can keep your bike more secure - unless you ride it all day and sleep with it all night." - Steve Dyster, Editor



"Would soon pay for itself in high risk areas – Recommended." - Dan Joyce, Editor.







Cycle Stores – Technical information

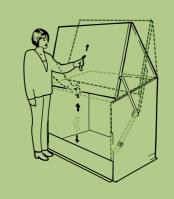
Dimensions										
	External			Inter	nal					
Height	Width	Depth	Height to front	Height to back	Width	Depth				
52" 1330mm	83" 2110mm	35" 890mm	43" 1090mm	51" 1290mm	76" 1945mm	33" 840mm				







A choice of two attractive colour schemes is available to suit your location – either green or all cream.







Fishing tackle storage



Sheds for gardens, allotments and commercial use



School storage



Mobile Home storage



School storage - Patio Box



Mobile Home storage



Holiday Home storage





School storage - The Guardian



Log store



TRIMETALS LTD

SUNRISE BUSINESS PARK

BLANDFORD FORUM . DORSET . DT11 8ST . UK

Tel: 01258 459441 . Fax: 01258 480408

Tel: +44 (0) 1258 459441 . Fax: +44 (0) 1258 480408

Email: info@trimetals.co.uk

www.trimetals.co.uk

www.protectacycle.co.uk www.protectabike.co.uk









DEALER STAMP











Trading Standards Approved Trader

Our range of products is protected by the following patents, patent applications and design registrations in Britain and other countries:

9202671.5, 2007355, M9007828.4, 907238, 20775.00, 9102310, 1002494, 2263936, 9510854.4. 001894783-0001, 002223081-0001, 2089047.

Trimetals is a registered Trade Mark. The names Senturion, Senturion 247 and Senturion 447 are registered as British Trademarks ref: 1445220 and 1446262.

















We reserve the right to alter specifications outlined in this document without incurring any obligation. Unit colours may vary slightly to those shown due to printing and material manufacture limitations.